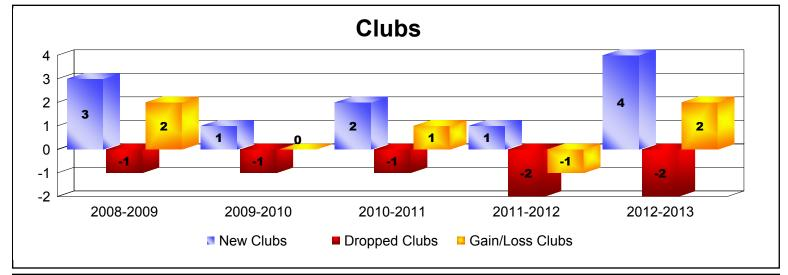
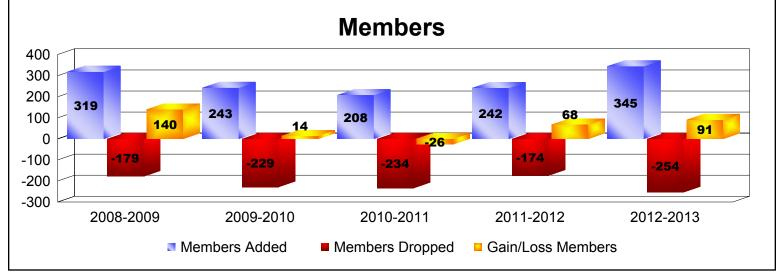
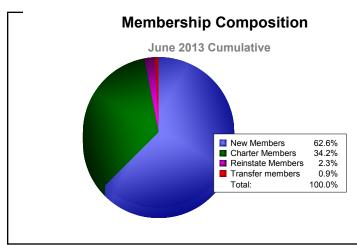
District LC 3

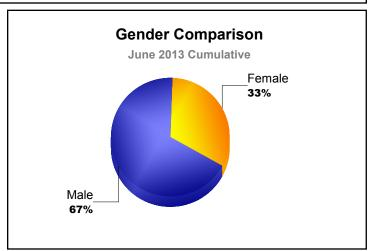
As of June 2013 Cumulative

Year	New Clubs	Dropped Clubs	Gain/ Loss Clubs	New Members	Charter Members	Reinstate Members	Transfer Members	Total Member Added	Total Members Dropped	Gain/ Loss Members
2008-2009	3	-1	2	197	66	51	5	319	-179	140
2009-2010	1	-1	0	208	24	5	6	243	-229	14
2010-2011	2	-1	1	128	61	16	3	208	-234	-26
2011-2012	1	-2	-1	210	22	6	4	242	-174	68
2012-2013	4	-2	2	216	118	8	3	345	-254	91
Average	2	-1	1	192	58	17	4	271	-214	57









MBR0065 Page 1 of 1 9/12/2013 11:21:49AM